

# PG0016.152NL Datasheet



https://www.DiGi-Electronics.com

DiGi Electronics Part Number PG0016.152NL-DG

Manufacturer Pulse Electronics

Manufacturer Product Number PG0016.152NL

Description FIXED IND 1.5UH 4A 16 MOHM SMD

Detailed Description 1.5 µH Unshielded Wirewound Inductor 4 A 16mOh

m 2420 (6050 Metric)



Tel: +00 852-30501935

RFQ Email: Info@DiGi-Electronics.com

DiGi is a global authorized distributor of electronic components.



### **Purchase and inquiry**

Manufacturer Product Number:	Manufacturer:
PG0016.152NL	Pulse Electronics
Series:	Product Status:
PG0016NL	Active
Type:	Material - Core:
Wirewound	
Inductance:	Tolerance:
1.5 μΗ	±15%
Current Rating (Amps):	Current - Saturation (Isat):
4 A	6.1A
Shielding:	DC Resistance (DCR):
Unshielded	16mOhm
Unshielded Q @ Freq:	16mOhm  Frequency - Self Resonant:
Q @ Freq:	Frequency - Self Resonant:
Q @ Freq:	Frequency - Self Resonant: - Operating Temperature:
Q @ Freq: - Ratings:	Frequency - Self Resonant: - Operating Temperature: -40°C ~ 130°C
Q @ Freq: - Ratings:	Frequency - Self Resonant:  - Operating Temperature: -40°C ~ 130°C Mounting Type:
Q @ Freq: - Ratings: - Features:	Frequency - Self Resonant:  - Operating Temperature: -40°C ~ 130°C  Mounting Type: Surface Mount
Q @ Freq: - Ratings: - Features: - Package / Case:	Frequency - Self Resonant:  - Operating Temperature: -40°C ~ 130°C  Mounting Type: Surface Mount

### **Environmental & Export classification**

8504.50.8000

RoHS Status:	Moisture Sensitivity Level (MSL):
ROHS3 Compliant	1 (Unlimited)
REACH Status:	ECCN:
REACH Unaffected	EAR99
HTSIIS.	

# **SMT POWER INDUCTORS**

## **Unshielded Drum Core - PG0016NL Series**





Current Rating: up to 8.5A

Inductance Range: 0.33μH to 220μH

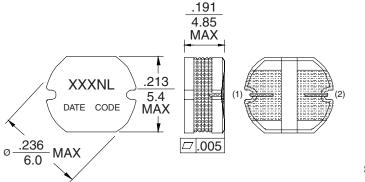
• Height: 4.85 mm Max

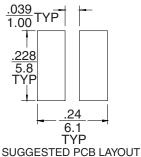
• Footprint: 6.0mm x 5.4mm MAX

Electrical Specifications @ 25°C — Operating Temperature -40°C to +130°C 6							
Part⁵ Number	Inductance @Irated <sup>1</sup> (µH TYP)	Irated <sup>2</sup> (A)	DCR (mΩ)	Inductance @ 0Adc (µH ± 15%)	Saturation Current <sup>3</sup> Isat (A TYP)	Heating Current <sup>4</sup> Idc (A TYP)	
PG0016.331NL	0.29	8.5	4.3	0.33	13	8.5	
PG0016.561NL	0.48	6.6	6.5	0.56	10	6.6	
PG0016.681NL	0.68	6.0	7.0	0.68	8.0	6.0	
PG0016.821NL	0.71	6.0	11	0.82	7.8	6.0	
PG0016.102NL	1.0	4.5	13	1.0	6.8	4.5	
PG0016.152NL	1.3	4.0	16	1.5	6.1	4.0	
PG0016.222NL	2.1	3.2	23	2.2	5.0	3.2	
PG0016.272NL	2.7	2.9	25	2.7	4.2	2.9	
PG0016.332NL	3.1	2.6	30	3.3	4.0	2.6	
PG0016.472NL	4.2	2.3	34	4.7	3.3	2.3	
PG0016.682NL	6.1	1.8	55	6.8	2.9	1.8	
PG0016.822NL	7.4	1.7	60	8.2	2.6	1.7	
PG0016.103NL	10	1.5	80	10	2.3	1.5	
PG0016.123NL	12	1.4	120	12	2.1	1.4	
PG0016.153NL	14	1.3	140	15	1.8	1.3	
PG0016.183NL	18	1.2	150	18	1.6	1.2	
PG0016.223NL	21	1.1	180	22	1.6	1.1	
PG0016.273NL	27	0.97	200	27	1.4	0.97	
PG0016.333NL	33	0.88	230	33	1.3	0.88	
PG0016.393NL	39	0.80	320	39	1.1	0.80	
PG0016.473NL	46	0.72	370	47	1.0	0.72	
PG0016.563NL	56	0.68	420	56	0.95	0.68	
PG0016.683NL	68	0.61	530	68	0.80	0.61	
PG0016.823NL	82	0.58	600	82	0.70	0.58	
PG0016.104NL	100	0.52	840	100	0.70	0.52	
PG0016.124NL	120	0.48	930	120	0.60	0.48	
PG0016.154NL	150	0.40	1250	150	0.55	0.40	
PG0016.184NL	180	0.38	1400	180	0.50	0.38	
PG0016.224NL	217	0.35	1600	220	0.50	0.35	

#### Mechanical

#### **Schematic**





1000

Weight . . . . . . . 0.46 grams Tape & Reel . . . . 1400pcs/reel

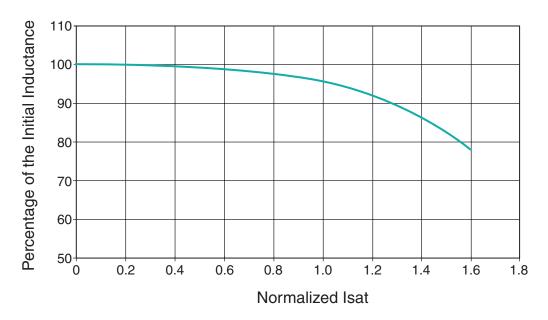
### **SMT POWER INDUCTORS Unshielded Drum Core – PG0016NL Series**



#### NOTES:

- 1. Inductance at Irated is a typical inductance value for the component taken at rated current.
- 2. The rated current listed is the lower of the saturation current @ 25°C or the heating current.
- 3. The saturation current, Isat, is the current at which the component inductance drops by 10% (typ.) at an ambient temperature of 25°C. This current is determined by placing the component in the specified ambient environment and applying a short duration pulse current (to eliminate self-heating effects) to the component.
- 4. The heating current, IDC, is the DC current regired to raise the component temperature by approximately 40°C. The heating current is determined by mounting the component on a typical PCB and applying current for 30 minutes
- 5. Optional Tape & Reel packaging can be ordered by adding a "T" suffix to the part number (i.e. PG0016.331NL becomes PG0016.331NLT). Pulse complies to industry standard tape and reel specification EIA481.
- 6. The temperature of the component (ambient plus temperature rise) must be within the stated operating temperature range.

### **Typical Inductance vs. Current Characteristics**



#### **For More Information:**

**Pulse Worldwide Headquarters** 12220 World Trade Dr. D-71083 Herrenberg San Diego, CA 92128

www.pulseeng.com Tel: 858 674 8100 Fax: 858 674 8262

U.S.A.

**Pulse Europe** Einsteinstrasse 1 Germany

Tel: 49 7032 7806 0 Fax: 49 7032 7806 135 **Pulse China Headquarters** 

B402, Shenzhen Academy of Aerospace Technology Bldg. 10th Kejinan Rd. High-Tech Zone Nanshan District Shenzen, PR China 518057 TEL: 86 755 33966678

FAX: 86 755 33966700

**Pulse North China** Room 1503 XinYin Building No. 888 YiShan Rd. Shanghai 200233 China

Tel: 86 21 54643211/2 Fax: 86 21 54643210

**Pulse South Asia** 135 Joo Seng Rd. #03-02

PM Industrial Bldg. Singapore 368363

TFI: 65 6287 8998

FAX: 65 6280 0080

**Pulse North Asia** 

No. 26, Kao Ching Rd. Yang Mei Chen Taoyuan Hsien Taiwan R. O. C.

Tel: 886 3 4643715 Fax: 886 3 4641911

Performance warranty of products offered on this data sheet is limited to the parameters specified. Data is subject to change without notice. Other brand and product names mentioned herein may be trademarks or registered trademarks of their respective owners. © Copyright, 2009. Pulse Engineering, Inc. All rights reserved.



### **OUR CERTIFICATE**

DiGi provide top-quality products and perfect service for customer worldwide through standardization, technological innovation and continuous improvement. DiGi through third-party certification, we striciy control the quality of products and services. Welcome your RFQ to Email: Info@DiGi-Electronics.com

















Tel: +00 852-30501935

RFQ Email: Info@DiGi-Electronics.com