

CDH30D14H125NP-6R8MC Datasheet



https://www.DiGi-Electronics.com

DiGi Electronics Part Number CDH30D14H125NP-6R8MC-DG

Manufacturer Sumida America Components Inc.

Manufacturer Product Number CDH30D14H125NP-6R8MC

Description FIXED IND 6.8UH 780MA 350MOHM SM

Detailed Description 6.8 μH Unshielded Inductor 780 mA 350mOhm Non

standard



Tel: +00 852-30501935

RFQ Email: Info@DiGi-Electronics.com

DiGi is a global authorized distributor of electronic components.



Purchase and inquiry

Manufacturer Product Number:	Manufacturer:
CDH30D14H125NP-6R8MC	Sumida America Components Inc.
Series:	Product Status:
CDH30D14/H125	Active
Type:	Material - Core:
	Ferrite
Inductance:	Tolerance:
6.8 µH	±20%
Current Rating (Amps):	Current - Saturation (Isat):
780 mA	1A
Shielding:	DC Resistance (DCR):
Unshielded	350mOhm
Q @ Freq:	Frequency - Self Resonant:
Ratings:	Operating Temperature:
AEC-Q200	-40°C ~ 125°C
Inductance Frequency - Test:	Features:
100 kHz	
Mounting Type:	Package / Case:
Surface Mount	Nonstandard
Supplier Device Package:	Size / Dimension:
	0.118" L x 0.118" W (3.00mm x 3.00mm)
Height - Seated (Max):	
0.059" (1.50mm)	

Environmental & Export classification

RoHS Status:	Moisture Sensitivity Level (MSL):
RoHS Compliant	1 (Unlimited)
ECCN:	HTSUS:
EAR99	8504.50.8000

SMD Power Inductor

CDH30D14/H125





Description

- Ferrite drum core construction
- · Magnetically unshielded
- LxWxH: 3.2x3.2x1.5 mm Max.
- Product weight: 48mg(Ref.)
- Moisture Sensitivity Level: 1
- Qualification to AEC-Q200





Environmental Data

- Operating Temperature: -40°C to +125°C (including self-heating)
- Storage temperature range: -40°C~+125°C

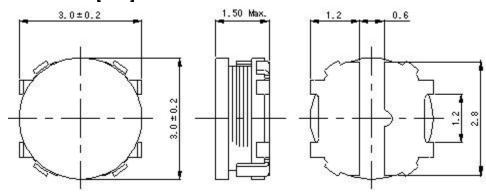
Packaging

· Carrier tape and reel packaging

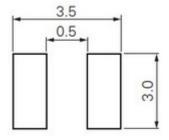
Applications

• High temp and high reliability automotive applications

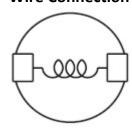
Dimension - [mm]



Recommended Land pattern - [mm]



Wire Connection



SMD Power Inductor CDH30D14/H125





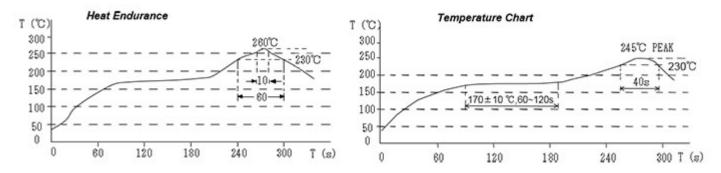


Electrical Characteristics

Part Number	Inductance [Within] (\(\mu \) \(\mathre{M} \) \(\mathre{M} \)	D.C.R. at 20°C Max.(Typ.) (m Ω)	Saturation Current (A) Max.(Typ.) ※2		Temperature Rise Current (A) Max.(Typ.)
	(,,,,		20°C	125℃	<u></u>
CDH30D14H125NP-1R0MC	1.00 ± 20%	55.00 ± 25%	2.70 (3.65)	2.20 (2.85)	1.97 (2.30)
CDH30D14H125NP-2R2MC	2.20 ± 20%	105 ± 25%	1.90 (2.46)	1.50 (1.93)	1.40 (1.60)
CDH30D14H125NP-3R3MC	3.30 ± 20%	155 ± 25%	1.50 (1.86)	1.30 (1.52)	1.12 (1.30)
CDH30D14H125NP-4R7MC	4.70 ± 20%	200 ± 25%	1.30 (1.64)	1.10 (1.34)	1.05 (1.20)
CDH30D14H125NP-5R6MC	5.60 ± 20%	250 ± 25%	1.10 (1.43)	0.95 (1.15)	0.77 (0.90)
CDH30D14H125NP-6R8MC	6.80 ± 20%	350 ± 25%	1.00 (1.33)	0.80 (1.07)	0.68 (0.78)
CDH30D14H125NP-100MC	10.00 ± 20%	520 ± 25%	0.95 (1.12)	0.70 (0.85)	0.57 (0.64)

X1 Measuring frequency inductance at 100kHz,1V.

Solder Reflow Condition



Note: This specification is subject to change without notice. Please contact your nearest sales office for updated information when placing an order.

^{*2} Allowable D.C. bias current: the value of D.C. current when inductance is above 70% of its initial value.

³ Temperature rise current: the actual value of D.C. current when temperature of coil increased $\Delta T=40$ °C(Ta=20°C).

SMD Power Inductor CDH30D14/H125



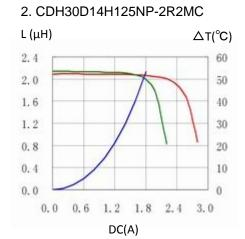


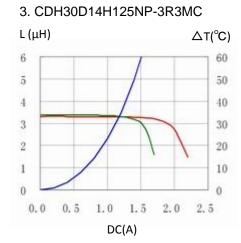


Saturation Current & Temperature Rise Graph



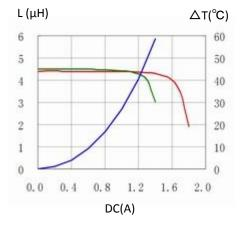
1. CDH30D14H125NP-1R0MC L (μH) $\Delta T(^{\circ}C)$ 1.2 60 1.0 50 0.8 0.6 30 20 0.40.2 10 0.0 3

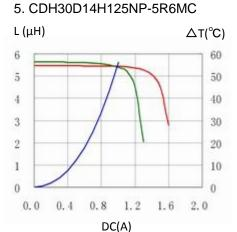


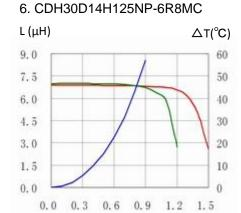


4. CDH30D14H125NP-4R7MC

DC(A)

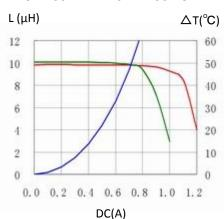






DC(A)

7. CDH30D14H125NP-100MC



Note: This specification is subject to change without notice. Please contact your nearest sales office for updated information when placing an order.

SMD Power Inductor CDH30D14/H125









For sales office information, please $\underline{\text{click here}}$ to visit our website.

Note: This specification is subject to change without notice. Please contact your nearest sales office for updated information when placing an order.

Page 4 of 4

Ver.



OUR CERTIFICATE

DiGi provide top-quality products and perfect service for customer worldwide through standardization, technological innovation and continuous improvement. DiGi through third-party certification, we striciy control the quality of products and services. Welcome your RFQ to Email: Info@DiGi-Electronics.com

















Tel: +00 852-30501935

RFQ Email: Info@DiGi-Electronics.com