

# CDRH104RT125NP-4R7PC Datasheet



https://www.DiGi-Electronics.com

DiGi Electronics Part Number CDRH104RT125NP-4R7PC-DG

Manufacturer Sumida America Components Inc.

Manufacturer Product Number CDRH104RT125NP-4R7PC

Description FIXED IND 4.7UH 5.2A 19.1MOHM SM

Detailed Description 4.7 µH Shielded Inductor 5.2 A 19.1mOhm Max Non

standard



Tel: +00 852-30501935

RFQ Email: Info@DiGi-Electronics.com

DiGi is a global authorized distributor of electronic components.



### **Purchase and inquiry**

Manufacturer Product Number:	Manufacturer:
CDRH104RT125NP-4R7PC	Sumida America Components Inc.
Series:	Product Status:
CDRH104R/T125	Active
Type:	Material - Core:
	Ferrite
Inductance:	Tolerance:
4.7 μΗ	±25%
Current Rating (Amps):	Current - Saturation (Isat):
5.2 A	5.57A
Shielding:	DC Resistance (DCR):
Shielded	19.1mOhm Max
Q @ Freq:	Frequency - Self Resonant:
Ratings:	Operating Temperature:
AEC-Q200	-40°C ~ 125°C
Inductance Frequency - Test:	Features:
100 kHz	
Mounting Type:	Package / Case:
Surface Mount	Nonstandard
Supplier Device Package:	Size / Dimension:
	0.402" L x 0.394" W (10.20mm x 10.00mm)
Height - Seated (Max):	
0.157" (4.00mm)	

### **Environmental & Export classification**

RoHS Status:	Moisture Sensitivity Level (MSL):			
RoHS Compliant	1 (Unlimited)			
ECCN:	HTSUS:			
EAR99	8504.50.8000			

### **SMD Power Inductor**

### CDRH104R/T125





### Description

- Ferrite drum core construction
- Magnetically shielded
- LxWxH:10.5x10.3 x4.0 mm Max.
- Product weight: 1.5g(Ref.)
- Moisture Sensitivity Level: 1
- Qualified to AEC-Q200





### **Environmental Data**

- Operating Temperature: -40°C to +125°C (including self-heating)
- Storage temperature range: -40°C~+125°C

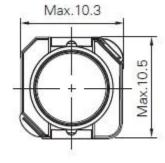
### **Packaging**

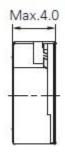
• Carrier tape and reel packaging

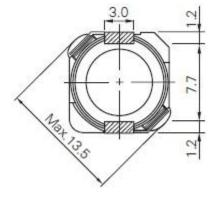
### **Applications**

• High temp and high reliability automotive applications

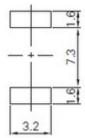
### Dimension - [mm]



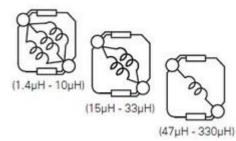




### Recommended Land pattern - [mm]



### **Wire Connection**



# SMD Power Inductor CDRH104R/T125





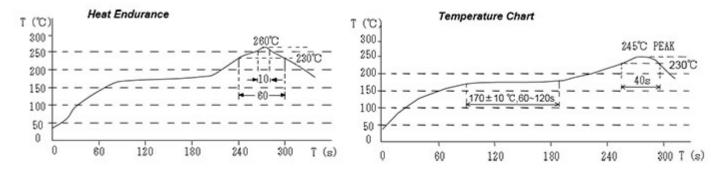


### **Electrical Characteristics**

Part Number [W	Inductance [Within] ( μ H) ※1	D.C.R. at 20°C Max.(Typ.) (m Ω)	Saturation Current (A) Max.(Typ.) ※2		Temperature Rise Current (A) Max.(Typ.)
	(2.13)		20°C	125°C	<b>*</b> 3
CDRH104RT125NP-1R4PC	1.40 ± 25%	9.00 (7.20)	9.20	(7.36)	7.80
CDRH104RT125NP-2R2PC	2.20 ± 25%	11.00 (8.80)	8.00	(6.16)	7.10
CDRH104RT125NP-3R6PC	3.60 ± 25%	14.00 (11.20)	6.07	(5.00)	6.20
CDRH104RT125NP-4R7PC	4.70 ± 25%	19.10 (15.30)	5.57	(4.60)	5.20
CDRH104RT125NP-6R8PC	6.80 ± 25%	25.60 (20.50)	4.66	(3.94)	4.40
CDRH104RT125NP-100MC	10.00 ± 20%	36.80 (29.50)	4.10	(3.46)	3.50
CDRH104RT125NP-150MC	15.00 ± 20%	48.10 (38.50)	3.34	(2.80)	2.90
CDRH104RT125NP-220MC	22.00 ± 20%	70.00 (56.00)	2.56	(2.18)	2.30
CDRH104RT125NP-330MC	33.00 ± 20%	93.80 (75.00)	2.14	(1.80)	2.05
CDRH104RT125NP-470MC	47.00 ± 20%	136 (109)	1.80	(1.51)	1.68
CDRH104RT125NP-560MC	56.00 ± 20%	178 (143)	1.70	(2.10)	1.45 (1.60)
CDRH104RT125NP-680MC	68.00 ± 20%	216 (173)	1.57	(1.32)	1.25
CDRH104RT125NP-101MC	100 ± 20%	300 (240)	1.30	(1.10)	1.05
CDRH104RT125NP-151MC	150 ± 20%	448 (358)	1.00	(0.85)	0.86
CDRH104RT125NP-221MC	220 ± 20%	694 (555)	0.85	(0.72)	0.68
CDRH104RT125NP-331MC	330 ± 20%	1060 (850)	0.70	(0.58)	0.56

<sup>※1.</sup>Inductance measuring condition: at 100kHz.

### **Solder Reflow Condition**



Note: This specification is subject to change without notice. Please contact your nearest sales office for updated information when placing an order.

<sup>\*2.</sup> Saturation current: The value of D.C. current when the inductance decreases to 65% of it's nominal value.

<sup>3.</sup>Temperature rise current: The value of D.C. current when the temperature rise is  $\Delta t = 40$ °C(Ta=20°C).

### **SMD Power Inductor** CDRH104R/T125



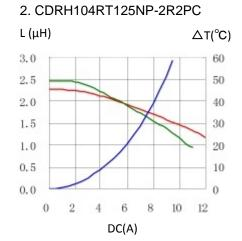


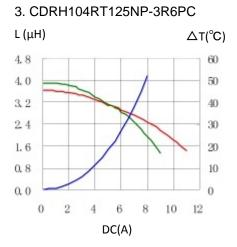


### **Saturation Current & Temperature Rise Graph**



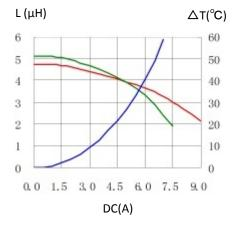
#### 1. CDRH104RT125NP-1R4PC L (μH) $\Delta T(^{\circ}C)$ 1.8 60 1.5 50 40 1.2 0.9 30 20 0.6 0.3 10 0.0 15 0 3 9 12 18



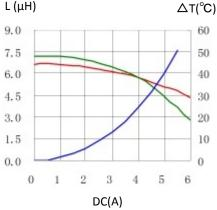




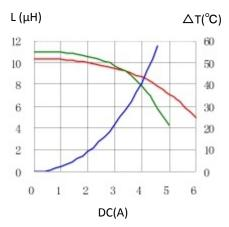
DC(A)



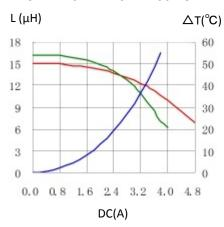




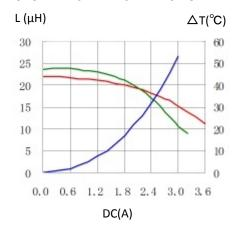
6. CDRH104RT125NP-100MC



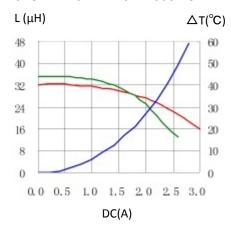
#### 7. CDRH104RT125NP-150MC



#### 8. CDRH104RT125NP-220MC



#### 9. CDRH104RT125NP-330MC



Note: This specification is subject to change without notice. Please contact your nearest sales office for updated information when placing an order. Page 3 of 4

## **SMD Power Inductor**

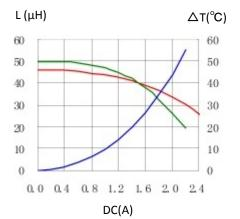
### CDRH104R/T125



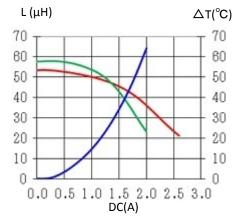


Recommended Type

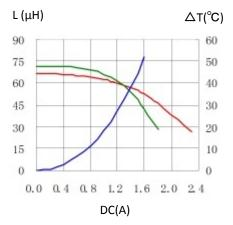
### 10. CDRH104RT125NP-470MC



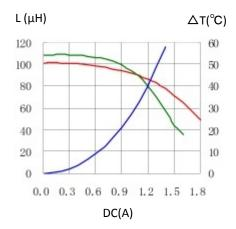
### 11. CDRH104RT125NP-560MC



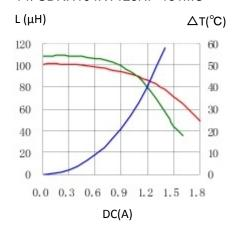
### 12. CDRH104RT125NP-680MC



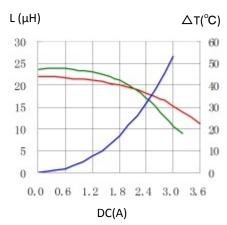
13. CDRH104RT125NP-101MC



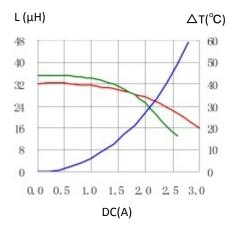
14. CDRH104RT125NP-151MC



15. CDRH104RT125NP-221MC



### 16. CDRH104RT125NP-331MC





For sales office information, please click here to visit our website.



### **OUR CERTIFICATE**

DiGi provide top-quality products and perfect service for customer worldwide through standardization, technological innovation and continuous improvement. DiGi through third-party certification, we striciy control the quality of products and services. Welcome your RFQ to Email: Info@DiGi-Electronics.com

















Tel: +00 852-30501935

RFQ Email: Info@DiGi-Electronics.com