

# SLF7055T-150M2R1-3PF Datasheet



https://www.DiGi-Electronics.com

DiGi Electronics Part Number SLF7055T-150M2R1-3PF-DG

Manufacturer TDK Corporation

Manufacturer Product Number SLF7055T-150M2R1-3PF

**Description** FIXED IND 15UH 2.2A 61 MOHM SMD

Detailed Description 15 µH Shielded Drum Core, Wirewound Inductor 2.2

A 61m0hm Max Nonstandard



Tel: +00 852-30501935

RFQ Email: Info@DiGi-Electronics.com

DiGi is a global authorized distributor of electronic components.



## **Purchase and inquiry**

Manufacturer Product Number:	Manufacturer:
SLF7055T-150M2R1-3PF	TDK Corporation
Series:	Product Status:
SLF	Not For New Designs
Type:	Material - Core:
Drum Core, Wirewound	Ferrite
Inductance:	Tolerance:
15 µН	±20%
Current Rating (Amps):	Current - Saturation (Isat):
2.2 A	2.1A
Shielding:	DC Resistance (DCR):
Shielded	61mOhm Max
Q @ Freq:	Frequency - Self Resonant:
Ratings:	Operating Temperature:
	-40°C ~ 105°C
Inductance Frequency - Test:	Mounting Type:
100 kHz	Surface Mount
Package / Case:	Supplier Device Package:
Nonstandard	
Size / Dimension:	Height - Seated (Max):
0.276" L x 0.276" W (7.00mm x 7.00mm)	0.228" (5.80mm)

## **Environmental & Export classification**

8504.50.8000

RoHS Status:	Moisture Sensitivity Level (MSL):
ROHS3 Compliant	1 (Unlimited)
REACH Status:	ECCN:
REACH Unaffected	EAR99
HTSUS:	

#### INDUCTORS



Inductors for power circuits **Wound ferrite SLF** series







## SLF7055 type













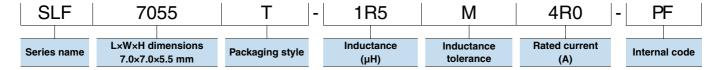
#### **FEATURES**

- Magnetic shield type wound inductor for power circuits.
- O Product lineup allows for various usages.
- Operating temperature range: -40 to +105°C (including self-temperature rise)

#### APPLICATION

O Thin-screen TVs, LCDs, AV equipment, gaming equipment, other electrical devices

#### **■ PART NUMBER CONSTRUCTION**



#### **CHARACTERISTICS SPECIFICATION TABLE**

L		L measuring frequency	DC resistance	Rated current*		Part No.
				Isat	Itemp	
(µH)	Tolerance	(kHz)	$(m\Omega)$	(A)max.	(A)max.	
1.5	±30%	100	17.4±30%	6.2	4	SLF7055T-1R5N4R0-3PF
2.2	±30%	100	21.7±30%	5.3	3.5	SLF7055T-2R2N3R5-3PF
3.3	±30%	100	24±30%	4.3	3.3	SLF7055T-3R3N3R3-3PF
4.7	±30%	100	28±30%	3.6	3.1	SLF7055T-4R7N3R1-3PF
6.8	±30%	100	34±30%	3	2.8	SLF7055T-6R8N2R8-3PF
10	±20%	100	39.1±20%	2.6	2.5	SLF7055T-100M2R5-3PF
15	±20%	100	50.8±20%	2.1	2.2	SLF7055T-150M2R1-3PF
22	±20%	100	64.3±20%	1.7	2	SLF7055T-220M1R7-3PF

<sup>\*</sup> Rated current: smaller value of either Isat or Itemp.

Isat: When based on the inductance change rate (10% below the initial value)

Itemp: When based on the temperature increase (temperature increase of 30°C by self heating)

#### Measurement equipment

Measurement item	Product No.	Manufacturer
L	4194A	Keysight Technologies
DC resistance	VP-2941A	Panasonic
Rated current Isat	4284A+42841A+42842C	Keysight Technologies

<sup>\*</sup> Equivalent measurement equipment may be used.



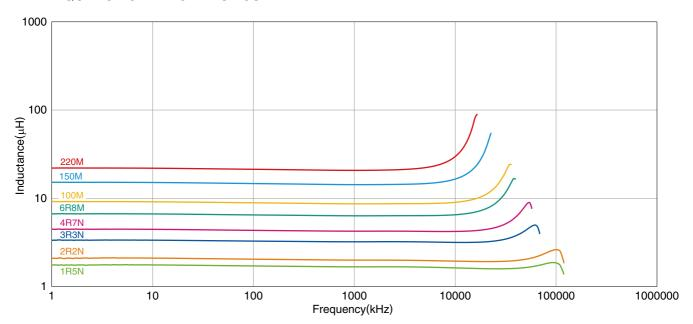


### INDUCTORS



## SLF7055 type

#### L FREQUENCY CHARACTERISTICS

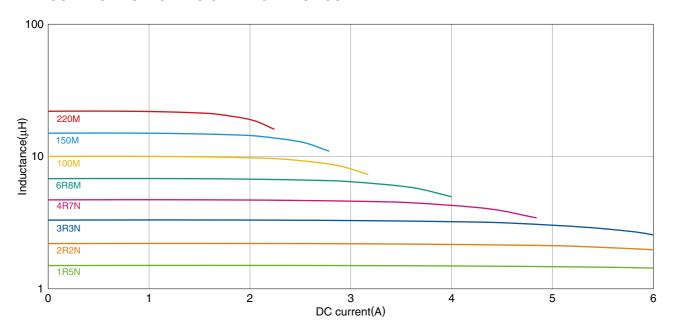


#### Measurement equipment

Product No.	Manufacturer
4294A	Keysight Technologies

<sup>\*</sup> Equivalent measurement equipment may be used.

#### ■INDUCTANCE VS. DC BIAS CHARACTERISTICS



#### Measurement equipment

Product No.	Manufacturer
4284A+42841A+42842C	Keysight Technologies

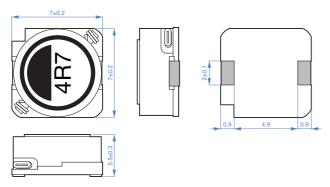
<sup>\*</sup> Equivalent measurement equipment may be used.

### INDUCTORS



## SLF7055 type

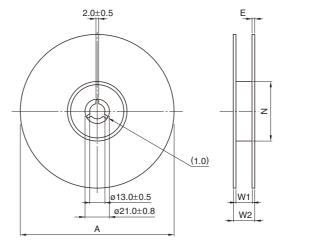
#### ■SHAPE & DIMENSIONS



Dimensions in mm

#### **■ PACKAGING STYLE**

#### **REEL DIMENSIONS**



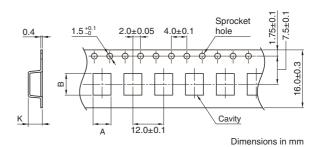
Dimensions in mm

#### RECOMMENDED LAND PATTERN



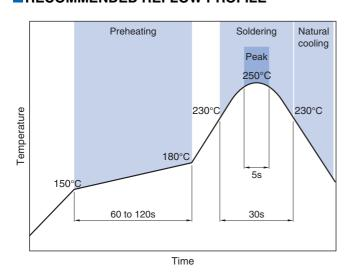
Dimensions in mm

#### **TAPE DIMENSIONS**



Туре	Α	В	K
SLF7055	7.4	7.6	5.5

#### ■ RECOMMENDED REFLOW PROFILE



#### **□PACKAGE QUANTITY**

Package quantity	1000 pcs/reel

#### ■TEMPERATURE RANGE, INDIVIDUAL WEIGHT

Operating	Storage	Individual
temperature range*	temperature range**	weight
−40 to +105 °C	−40 to +105 °C	0.8 g

Operating temperature range includes self-temperature rise.

<sup>\*\*</sup> The storage temperature range is for after the assembly.



### REMINDERS FOR USING THESE PRODUCTS

Before using these products, be sure to request the delivery specifications.

### SAFETY REMINDERS

Please pay sufficient attention to the warnings for safe designing when using this products.

⚠ REMINDERS
The storage period is less than 6 months. Be sure to follow the storage conditions (temperature: 5 to 30°C, humidity: 10 to 75% RH oless).  If the storage period elapses, the soldering of the terminal electrodes may deteriorate.
On not use or store in locations where there are conditions such as gas corrosion (salt, acid, alkali, etc.).
<ul> <li>Before soldering, be sure to preheat components.</li> <li>The preheating temperature should be set so that the temperature difference between the solder temperature and chip temperature does not exceed 150°C.</li> </ul>
<ul> <li>Soldering corrections after mounting should be within the range of the conditions determined in the specifications.</li> <li>If overheated, a short circuit, performance deterioration, or lifespan shortening may occur.</li> </ul>
When embedding a printed circuit board where a chip is mounted to a set, be sure that residual stress is not given to the chip due the overall distortion of the printed circuit board and partial distortion such as at screw tightening portions.
<ul> <li>Self heating (temperature increase) occurs when the power is turned ON, so the tolerance should be sufficient for the set thermadesign.</li> </ul>
<ul> <li>Carefully lay out the coil for the circuit board design of the non-magnetic shield type.</li> <li>A malfunction may occur due to magnetic interference.</li> </ul>
○ Use a wrist band to discharge static electricity in your body through the grounding wire.
On not expose the products to magnets or magnetic fields.
On not use for a purpose outside of the contents regulated in the delivery specifications.
The products listed on this catalog are intended for use in general electronic equipment (AV equipment, telecommunications equipment, home appliances, amusement equipment, computer equipment, personal equipment, office equipment, measurement equipment, industrial robots) under a normal operation and use condition.  The products are not designed or warranted to meet the requirements of the applications listed below, whose performance and/or quality require a more stringent level of safety or reliability, or whose failure, malfunction or trouble could cause serious damage to societ

- (1) Aerospace/aviation equipment
- (2) Transportation equipment (cars, electric trains, ships, etc.)
- (3) Medical equipment

person or property.

(4) Power-generation control equipment

set forth in the each catalog, please contact us.

- (5) Atomic energy-related equipment
- (6) Seabed equipment
- (7) Transportation control equipment

- (8) Public information-processing equipment
- (9) Military equipment
- (10) Electric heating apparatus, burning equipment
- (11) Disaster prevention/crime prevention equipment
- (12) Safety equipment
- (13) Other applications that are not considered general-purpose applications

When designing your equipment even for general-purpose applications, you are kindly requested to take into consideration securing protection circuit/device or providing backup circuits in your equipment.

If you intend to use the products in the applications listed below or if you have special requirements exceeding the range or conditions



### **OUR CERTIFICATE**

DiGi provide top-quality products and perfect service for customer worldwide through standardization, technological innovation and continuous improvement. DiGi through third-party certification, we striciy control the quality of products and services. Welcome your RFQ to Email: Info@DiGi-Electronics.com

















Tel: +00 852-30501935