

IMC1812RQ1R2J Datasheet



DiGi Electronics Part Number	IMC1812RQ1R2J-DG
Manufacturer	Vishay Dale
Manufacturer Product Number	IMC1812RQ1R2J
Description	FIXED IND 1.2UH 430MA 550MOHM SM
Detailed Description	1.2 μH Unshielded Drum Core, Wirewound Inducto r 430 mA 550mOhm Max 1812 (4532 Metric)

https://www.DiGi-Electronics.com



Tel: +00 852-30501935

RFQ Email: Info@DiGi-Electronics.com

DiGi is a global authorized distributor of electronic components.



Purchase and inquiry

Manufacturer Product Number:	Manufacturer:
IMC1812RQ1R2J	Vishay Dale
Series:	Product Status:
IMC-1812	Active
Туре:	Material - Core:
Drum Core, Wirewound	Iron Powder
Inductance:	Tolerance:
1.2 μH	±5%
Current Rating (Amps):	Current - Saturation (Isat):
430 mA	-
Shielding:	DC Resistance (DCR):
Unshielded	550mOhm Max
Q @ Freq:	Frequency - Self Resonant:
50 @ 7.96MHz	80MHz
Ratings:	Operating Temperature:
	-55°C ~ 125°C
Inductance Frequency - Test:	Mounting Type:
7.96 MHz	Surface Mount
Package / Case:	Supplier Device Package:
1812 (4532 Metric)	1812
Size / Dimension:	Height - Seated (Max):
0.177" L x 0.126" W (4.50mm x 3.20mm)	0.134" (3.40mm)

Environmental & Export classification


RoHS Status:	Moisture Sensitivity Level (MSL):
RoHS non-compliant	1 (Unlimited)
REACH Status:	ECCN:
REACH Affected	EAR99
HTSUS:	
8504.50.8000	



www.vishay.com

Vishay Dale

Wirewound, Surface-Mount, Molded RF Inductors



LINKS TO ADDITIONAL RESOURCES



TEST EQUIPMENT

- H/P 4342A Q meter with Vishay Dale test fixture or equivalent
- H/P 4191A RF impedance analyzer (for SRF measurements)
- Wheatstone bridge

FEATURES

- Molded construction provides superior strength and moisture resistance
- and moisture resistance
 RF inductors for high frequency filtering and impedance matching
 RF inductors for high frequency filtering and compliant
- Size: 4.5 mm x 3.2 mm x 3.2 mm
- Non-RoHS terminations available (see package code options below)
- Material categorization: for definitions of compliance please see <u>www.vishay.com/doc?99912</u>

ELECTRICAL SPECIFICATIONS

Inductance range: 0.010 µH to 1000 µH

Special tolerances available upon request

Operating temperature: -55 °C to +125 °C

Coilform material: non-magnetic for 0.010 μ H to 0.82 μ H; powdered iron for 1.0 μ H to 120 μ H; ferrite for 150 μ H to 1000 μ H

STANDARD ELECTRICAL SPECIFICATIONS							
	IND.	TOL.	TEST FREQ. (MHz)	Q	SRF MIN.	DCR MAX.	RATED DC CURRENT
PART NUMBER	(µH)	TUL.	L & Q	MIN.	(MHz)	(Ω)	(mA) ⁽¹⁾
IMC1812ES10NM	0.010	± 20 %	50.0	50	1000	0.20	450
IMC1812ES12NM	0.012	± 20 %	50.0	50	1000	0.20	450
IMC1812ES18NM	0.018	± 20 %	50.0	50	1000	0.20	450
IMC1812ES22NM	0.022	± 20 %	50.0	50	1000	0.20	450
IMC1812ES27NM	0.027	± 20 %	50.0	50	1000	0.20	450
IMC1812ES33NM	0.033	± 20 %	50.0	50	1000	0.30	450
IMC1812ES39NM	0.039	± 20 %	50.0	50	1000	0.30	450
IMC1812ES47NM	0.047	± 20 %	50.0	50	1000	0.30	450
IMC1812ES56NM	0.056	± 20 %	50.0	40	900	0.35	450
IMC1812ES68NM	0.068	± 20 %	50.0	40	800	0.35	450
IMC1812ES82NM	0.082	± 20 %	50.0	40	700	0.40	450
IMC1812ESR10M	0.10	± 20 %	25.2	30	650	0.32	450
IMC1812ESR12M	0.12	± 20 %	25.2	30	600	0.30	450
IMC1812ESR15M	0.15	± 20 %	25.2	30	500	0.30	450
IMC1812ESR18M	0.18	± 20 %	25.2	30	400	0.35	450
IMC1812ESR22M	0.22	± 20 %	25.2	30	350	0.40	450
IMC1812ESR27M	0.27	± 20 %	25.2	30	300	0.45	450
IMC1812ESR33M	0.33	± 20 %	25.2	30	250	0.55	430
IMC1812ESR39M	0.39	± 20 %	25.2	30	220	0.70	380
IMC1812ESR47K	0.47	± 10 %	25.2	30	190	0.80	355
IMC1812ESR56K	0.56	± 10 %	25.2	30	170	1.20	285
IMC1812ESR68K	0.68	± 10 %	25.2	30	150	1.40	270
IMC1812ESR82K	0.82	± 10 %	25.2	30	140	1.60	250
IMC1812ES1R0K	1.0	± 10 %	7.96	50	100	0.50	450
IMC1812ES1R2K	1.2	± 10 %	7.96	50	80.0	0.55	430
IMC1812ES1R5K	1.5	± 10 %	7.96	50	70.0	0.60	410
IMC1812ES1R8K	1.8	± 10 %	7.96	50	60.0	0.65	390

Revision: 19-Dec-2024

1 For technical questions, contact: <u>magnetics@vishay.com</u> Document Number: 34044

THIS DOCUMENT IS SUBJECT TO CHANGE WITHOUT NOTICE. THE PRODUCTS DESCRIBED HEREIN AND THIS DOCUMENT ARE SUBJECT TO SPECIFIC DISCLAIMERS, SET FORTH AT www.vishav.com/doc?91000



www.vishay.com

IMC-1812

Vishay Dale

STANDARD ELECTRICAL SPECIFICATIONS

	IND.	TOL.	TEST FREQ. (MHz) Q		SRF MIN.	DCR MAX.	RATED DC CURRENT
PART NUMBER	(μH)	IUL.	L & Q	MIN.	(MHz)	(Ω)	(mA) ⁽¹⁾
IMC1812ES2R2K	2.2	± 10 %	7.96	50	55.0	0.70	380
IMC1812ES2R7K	2.7	± 10 %	7.96	50	50.0	0.75	370
IMC1812ES3R3K	3.3	± 10 %	7.96	50	45.0	0.80	355
IMC1812ES3R9K	3.9	± 10 %	7.96	50	40.0	0.90	330
IMC1812ES4R7K	4.7	± 10 %	7.96	50	35.0	1.00	315
IMC1812ES5R6K	5.6	± 10 %	7.96	50	33.0	1.10	300
IMC1812ES6R8K	6.8	± 10 %	7.96	50	27.0	1.20	285
IMC1812ES8R2K	8.2	± 10 %	7.96	50	25.0	1.40	270
IMC1812ES100K	10.0	± 10 %	2.52	50	20.0	1.60	250
IMC1812ES120K	12.0	± 10 %	2.52	50	18.0	2.00	225
IMC1812ES150K	15.0	± 10 %	2.52	50	17.0	2.50	200
IMC1812ES180K	18.0	± 10 %	2.52	50	15.0	2.80	190
IMC1812ES220K	22.0	± 10 %	2.52	50	13.0	3.20	180
IMC1812ES270K	27.0	± 10 %	2.52	50	12.0	3.60	170
IMC1812ES330K	33.0	± 10 %	2.52	50	11.0	4.00	160
IMC1812ES390K	39.0	± 10 %	2.52	50	11.0	4.50	150
IMC1812ES470K	47.0	± 10 %	2.52	50	10.0	5.00	140
IMC1812ES560K	56.0	± 10 %	2.52	50	9.0	5.50	135
IMC1812ES680K	68.0	± 10 %	2.52	50	9.0	6.00	130
IMC1812ES820K	82.0	± 10 %	2.52	50	8.0	7.00	120
IMC1812ES101K	100.0	± 10 %	0.79	40	8.0	8.00	110
IMC1812ES121K	120.0	± 10 %	0.79	40	6.0	8.00	110
IMC1812ES151K	150.0	± 10 %	0.79	40	5.0	9.00	105
IMC1812ES181K	180.0	± 10 %	0.79	40	5.0	9.50	102
IMC1812ES221K	220.0	± 10 %	0.79	40	4.0	10.0	100
IMC1812ES271K	270.0	± 10 %	0.79	40	4.0	12.0	92
IMC1812ES331K	330.0	± 10 %	0.79	40	3.5	14.0	85
IMC1812ES391K	390.0	± 10 %	0.79	40	3.0	16.0	80
IMC1812ES471K	470.0	± 10 %	0.79	40	3.0	26.0	62
IMC1812ES561K	560.0	± 10 %	0.79	30	3.0	30.0	50
IMC1812ES681K	680.0	± 10 %	0.79	30	3.0	30.0	50
IMC1812ES821K	820.0	± 10 %	0.79	30	2.5	35.0	30
IMC1812ES102K	1000.0	± 10 %	0.25	30	2.5	40.0	30

Note

 $^{(1)}$ Rated DC current based on the maximum temperature rise, not to exceed 40 °C at +85 °C ambient

PART MARKING

- DALE
- Inductance code
- Date code

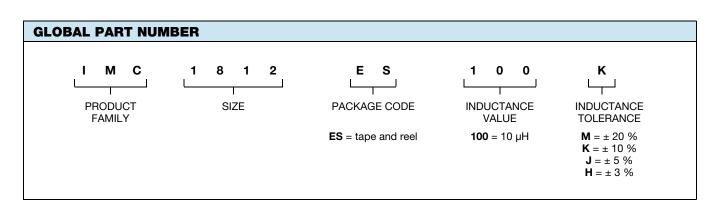
2



IMC-1812

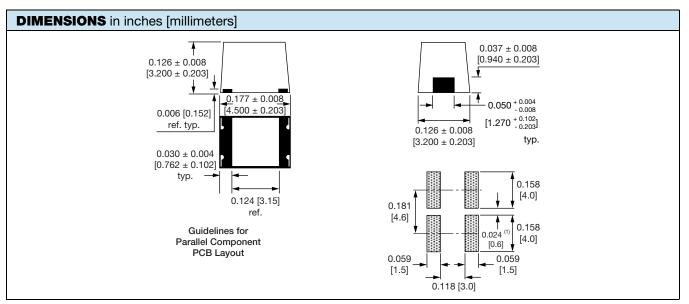
Vishay Dale

DESCRIPTION	1		
IMC-1812	10 µH	± 10 %	ES
MODEL	INDUCTANCE VALUE	INDUCTANCE TOLERANCE	PACKAGE CODE



PACKAGE CODE & TERMINATION OPTIONS

- ES = RoHS compliant with tape and reel packaging (2000 pcs on 13-inch reel)
- ER = RoHS compliant with tape and reel packaging (500 pcs on 7-inch reel)
- **EB** = RoHS compliant with bulk packaging (500 pcs/bulk)
- \mathbf{RQ} = non-RoHS tin-lead with tape and reel packaging (2000 pcs on 13-inch reel)
- \mathbf{RV} = non-RoHS tin-lead with tape and reel packaging (500 pcs on 7-inch reel)
- BN = non-RoHS tin-lead with bulk packaging (500 pcs/bulk)



Note

(1) Recommended minimum spacing between components

3



Legal Disclaimer Notice

Vishay

Disclaimer

ALL PRODUCT, PRODUCT SPECIFICATIONS AND DATA ARE SUBJECT TO CHANGE WITHOUT NOTICE TO IMPROVE RELIABILITY, FUNCTION OR DESIGN OR OTHERWISE.

Vishay Intertechnology, Inc., its affiliates, agents, and employees, and all persons acting on its or their behalf (collectively, "Vishay"), disclaim any and all liability for any errors, inaccuracies or incompleteness contained in any datasheet or in any other disclosure relating to any product.

Vishay makes no warranty, representation or guarantee regarding the suitability of the products for any particular purpose or the continuing production of any product. To the maximum extent permitted by applicable law, Vishay disclaims (i) any and all liability arising out of the application or use of any product, (ii) any and all liability, including without limitation special, consequential or incidental damages, and (iii) any and all implied warranties, including warranties of fitness for particular purpose, non-infringement and merchantability.

Statements regarding the suitability of products for certain types of applications are based on Vishay's knowledge of typical requirements that are often placed on Vishay products in generic applications. Such statements are not binding statements about the suitability of products for a particular application. It is the customer's responsibility to validate that a particular product with the properties described in the product specification is suitable for use in a particular application. Parameters provided in datasheets and / or specifications may vary in different applications and performance may vary over time. All operating parameters, including typical parameters, must be validated for each customer application by the customer's technical experts. Product specifications do not expand or otherwise modify Vishay's terms and conditions of purchase, including but not limited to the warranty expressed therein.

Hyperlinks included in this datasheet may direct users to third-party websites. These links are provided as a convenience and for informational purposes only. Inclusion of these hyperlinks does not constitute an endorsement or an approval by Vishay of any of the products, services or opinions of the corporation, organization or individual associated with the third-party website. Vishay disclaims any and all liability and bears no responsibility for the accuracy, legality or content of the third-party website or for that of subsequent links.

Vishay products are not designed for use in life-saving or life-sustaining applications or any application in which the failure of the Vishay product could result in personal injury or death unless specifically qualified in writing by Vishay. Customers using or selling Vishay products not expressly indicated for use in such applications do so at their own risk. Please contact authorized Vishay personnel to obtain written terms and conditions regarding products designed for such applications.

No license, express or implied, by estoppel or otherwise, to any intellectual property rights is granted by this document or by any conduct of Vishay. Product names and markings noted herein may be trademarks of their respective owners.

© 2025 VISHAY INTERTECHNOLOGY, INC. ALL RIGHTS RESERVED

Revision: 01-Jan-2025

1



OUR CERTIFICATE

DiGi provide top-quality products and perfect service for customer worldwide through standardization, technological innovation and continuous improvement. DiGi through third-party certification, we striciy control the quality of products and services. Welcome your RFQ to Email: Info@DiGi-Electronics.com

	<section-header></section-header>		
Marginary Marginary Marginary	Market	Marchine Marchine Image: Control of the sector of the sec	





Tel: +00 852-30501935

RFQ Email: Info@DiGi-Electronics.com

DiGi is a global authorized distributor of electronic components.