


PI3EQX7502MZDE+CWX Datasheet



https://www.DiGi-Electronics.com

DiGi Electronics Part Number PI3EQX7502MZDE+CWX-DG

Manufacturer Diodes Incorporated

Manufacturer Product Number PI3EQX7502MZDE+CWX

Description IC REDRIVER USB 3.0 1CH 24TQFN

Detailed Description Buffer, ReDriver 1 Channel 5Gbps 24-TQFN (4x4)



Tel: +00 852-30501935

RFQ Email: Info@DiGi-Electronics.com

DiGi is a global authorized distributor of electronic components.



Purchase and inquiry

Manufacturer Product Number:	Manufacturer:
PI3EQX7502MZDE+CWX	Diodes Incorporated
Series:	Product Status:
ReDriver™	Active
Type:	Applications:
Buffer, ReDriver	USB 3.0
Input:	Output:
CML	CML
Data Rate (Max):	Number of Channels:
5Gbps	1
Delay Time:	Signal Conditioning:
305ps	Input Equalization, Output De-Emphasis
Voltage - Supply:	Current - Supply:
3V ~ 3.6V	125mA
Operating Temperature:	Mounting Type:
	Surface Mount
Package / Case:	Supplier Device Package:
24-VFQFN Exposed Pad	24-TQFN (4x4)
Base Product Number:	
PI3EQX7502	

Environmental & Export classification

RoHS Status:	REACH Status:
ROHS3 Compliant	REACH Unaffected
ECCN:	HTSUS:
EAR99	8542.39.0001

New Product Brief



PI3EQX7502M

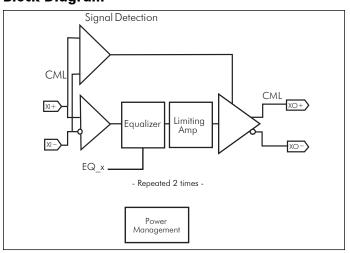
5.0Gbps, 1-port, USB3.0 ReDriver™

Pericom Semiconductor's PI3EQX7502M is a low power, high performance 5.0 Gbps signal ReDriver designed specifically for the USB 3.0 protocol. The device provides programmable equalization, De-Emphasis, and input threshold controls to optimize performance over a variety of physical mediums by reducing Inter-Symbol Interference. PI3EQX7502M supports two 100Ω Differential CML data I/O's between the Protocol ASIC to a switch fabric, over cable, or to extend the signals across other distant data pathways on the user's platform.

The integrated equalization circuitry provides flexibility with signal integrity of the signal before the ReDriver. A low-level input signal detection and output squelch function is provided for each channel. Each channel operates fully independently. When the channels are enabled $EN_x\#=0$ and operating, that channels' input signal level (onxl+/-) determines whether the output is active. If the input signal level of the channel falls below the active threshold level (Vth-) then the outputs are driven to the common mode voltage. In addition to signal conditioning, when $EN_x\#=1$, the device enters a low power standby mode.

The PI3EQX7502M also includes a fully programmable receiver detect function. When the RXD-EN pin is pulled high, automatic receiver detection will be active. The receiver detection loop will be active again if the corresponding channel's signal detector is idle for longer than 7.3mS. The channel will then move to Unplug Mode if load not detected, or it will return to Low Power Mode (Slumber Mode) due to inactivity.

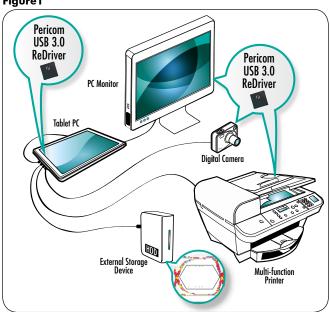
Block Diagram



Features

- → USB 3.0 compatible
- → Full Compliancy to USB3.0 Super Speed Standard
- → Two 5.0Gbps differential signal pairs
- → Adjustable Receiver Equalization
- → 100Ω Differential CML I/O's
- → Pin Configured Output Emphasis Control
- → Input signal level detect and squelch for each channel
- → Automatic Receiver Detect with digital enable/ disable
- → Low Power: ~330mW
- → Auto "Slumber" mode for adaptive power management
- → Stand-by Mode Power Down State
- → Industrial Temp Support (-40°C to 85°C)
- → Single Supply Voltage: 3.3V
- → Packaging: 24-Pin TQFN (4x4mm)

Figure 1





OUR CERTIFICATE

DiGi provide top-quality products and perfect service for customer worldwide through standardization, technological innovation and continuous improvement. DiGi through third-party certification, we striciy control the quality of products and services. Welcome your RFQ to Email: Info@DiGi-Electronics.com

















Tel: +00 852-30501935

RFQ Email: Info@DiGi-Electronics.com